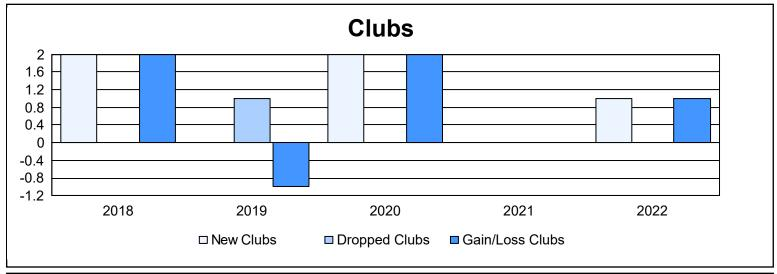
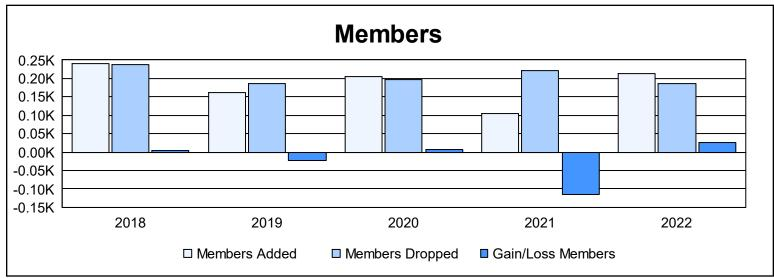
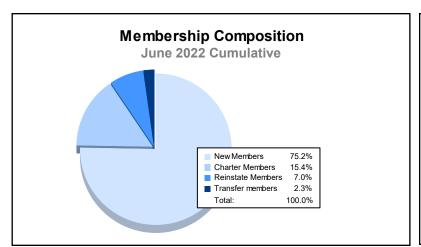
District 23 C

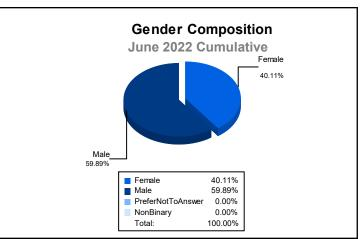
As of June 2022 Cumulative

Year	New Clubs	Dropped Clubs	Gain/ Loss Clubs	New Members	Charter Members	Reinstate Members	Transfer Members	Total Member Added	Total Members Dropped	Gain/ Loss Members
2017-2018	2	0	2	163	51	18	8	240	237	3
2018-2019	0	1	-1	143	10	6	3	162	185	-23
2019-2020	2	0	2	134	56	10	5	205	197	8
2020-2021	0	0	0	73	9	18	5	105	221	-116
2021-2022	1	0	1	161	33	15	5	214	187	27
Average	1	0	1	135	32	13	5	185	205	-20









MBR0065 Page 2 of 2 8/10/2022 3:04:41PM